"The Context of Teams in

Oceania and relationship with Church – some Trends"

Le contexte des équipes en Océanie et la relation avec l'Église – quelques tendances



Phil Billington – Team 19 (Bendigo) Spiritual Advisor since 2009















# Change of Era not Era of Change

# Context of SYNODALITY Universal Church Synod on Synodality Oct 23 & Oct 24

**Pope Francis** 

We are in transition to a new form of Christianity...

Joan Chittister



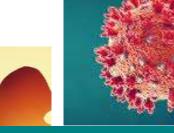






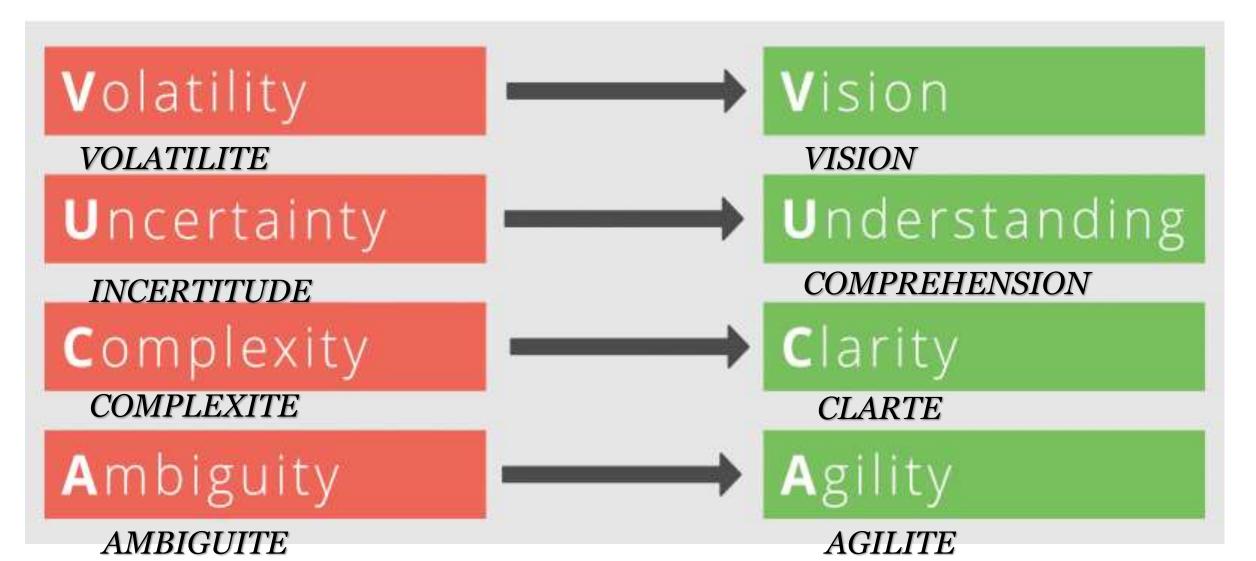








#### LE MONDE EN MUTATION



## Insights to Australian Society – Hugh Mackay (September 2021)

Average Australian household is 2.5 persons

– single households →

33% of all households

# 35-40% of current marriages end in divorce

- Disruptive features of life and social fragmentation
- Birth rate is down from
  2.1 → 1.7

#### IT Influence

- People are connected but lonely (18-25)

The erosion of social cohesion & identity politics

**Social mobility** – people are moving house every 6 years

Busyness has become a badge of pride – it is the great enemy of social cohesion

#### 3 Epidemics:

- LONELINESS (25% Australian Adults)
- ANXIETY
- DEPRESSION

# Australia Talks National Survey 2021

60,000 respondents

MARRIAGE IS OUTDATED -

**AGREED: all (29%)** 

women (33%) men (24%)

 younger women, are more likely to think marriage is outdated (43%: 18 - 39) Since 2019:

**11% increase** on belief that marriage is outdated

Marriage is outdated – 51% DISAGREED 20% neutral

74% women & 48% men 'don't think having children is necessary to be fulfilled'

61% women & 55% men <u>did not</u> think they would be happier if they had or had more children:

Australian women are having fewer children and having them later in life

Housing affordability is a contributing factor → 25 yr old woman who goes on to have children can expect to earn \$1million less over her lifetime compared with a woman without children

Impact of having children on climate change – a consideration for younger couples

# REGISTERED MARRIAGES 2019 to 2021

COVID-19 continued to have an impact on marriage rates in 2021.

sources: ABS (various years) Marriages and Divorces Australia





registered marriages 20 19 78,989 registered marriages 20 20 registered marriages 20

*MARIAGES IMMATRICULES*2019 a 2021

2019: 113,815 Mariages Immatricules

2020: 78,989 Mariages Immatricules

2021: 89,164 Mariages Immatricules

## RELIGIOUS VS CIVIL WEDDINGS 1902 to 2021

Increasingly marriages are being performed by civil celebrants.

sources: ABS (various years) Marriages and Divorces Australia.

Commonwealth Bureau of Census and Statistics. Australian Demography Bulletin.





Married by religious service

Married by civil celebrant

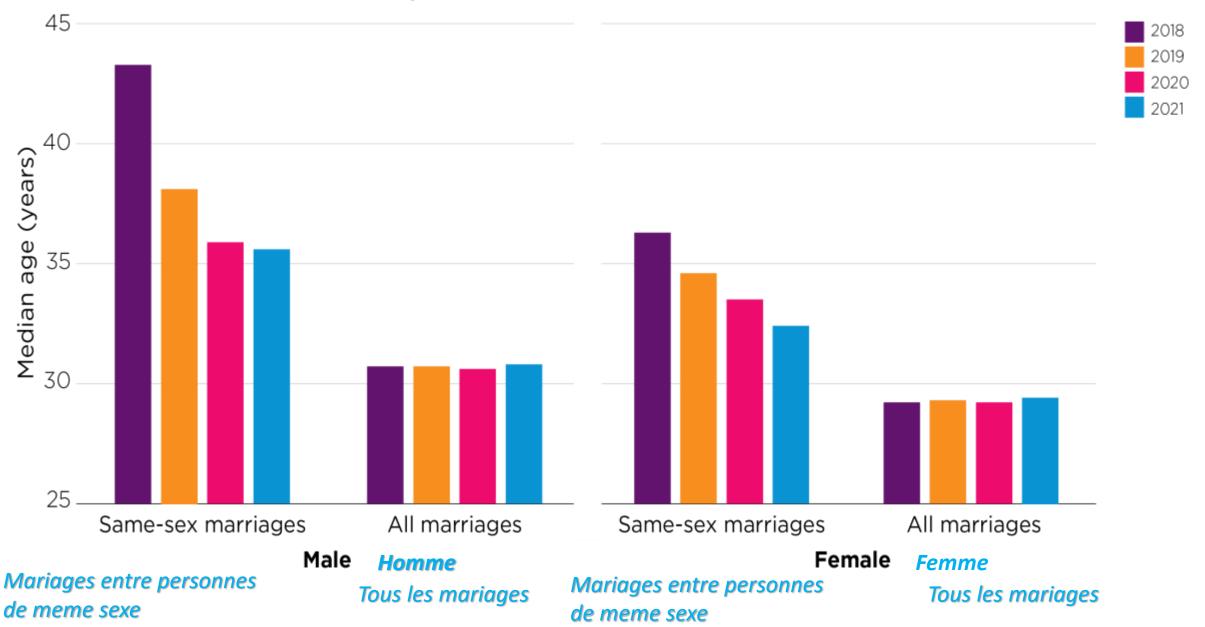
1902

97% Mariages Religieux 3% Mariages Civils

2021 19% Mariages Religieux 81% Mariages Civils

FIGURE 8: MEDIAN AGE AT FIRST MARRIAGE, SAME-SEX MARRIAGES AND ALL MARRIAGES, 2018–21

Source: ABS, (2021), Marriages and Divorces Australia 2020



# Vivre ensemble avant le mariage

Australian
Institute of
Family
Studies 2018







Influence of Social Media and Reality Television

Influence des médias – Médias sociaux et émissions de téléréalité Inter-Faith & Inter-Cultural Marriages

Mariages inter-faites et intercuturels



Mixed Religion
Marriage in
Canada &
Australia: A Gift for
the People of God

2018 Research

Ray Temmerman

(La Croix – 27 August 2021)

- Canada: approx. 10% of all marriages recorded in Catholic Church are Mixed Religion Marriages > Australia: approx. 9%
- Canada: approx. 43% of all marriages involving a Catholic are Mixed Religion Marriages → Australia: approx. 35%

#### CHALLENGE & OPPORTUNITY

- The Catholic Church in Australia and Canada, as institution, <u>has little connection to a large portion</u> <u>of marriages</u> taking place in which only one spouse is Catholic
- Couples are unknown to Catholic clergy and hence beyond the capacity of Catholic clergy to reach out to them – thus any program inviting such couples to explore, reflect on, and tell their story of gift is an opportunity of outreach for Teams.

### In Summary – Generation Z Study (% of all Australian Teenagers) is:

This worldly – no space in their worldview for anything religious, spiritual or non-material: 23%

Religiously Committed: 17%

Seekers: 8%

Spiritual but not Religious: 18%

**Indifferent: 15%** 

Nominally Religious: 15%

In general,

much diversity
among Australian
teenagers in matters
of faith, spirituality
and religion



